

FITTING INSTRUCTIONS

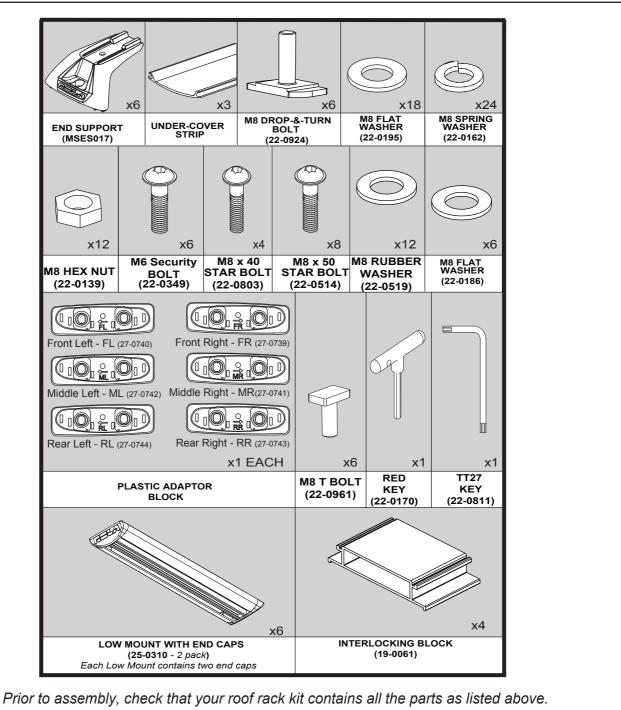
TOYOTA LANDCRUISER 04/98 to 10/07 & LEXUS LX470 04/98 to 03/08

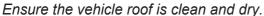
TITAN LOW MOUNT ANCHOR POINT

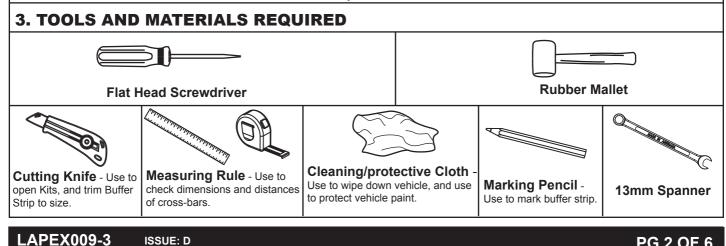
PART NUMBER: *LAPEX009-3*

ISSUE: D ISSUE RELEASE DATE: 09/06/2020



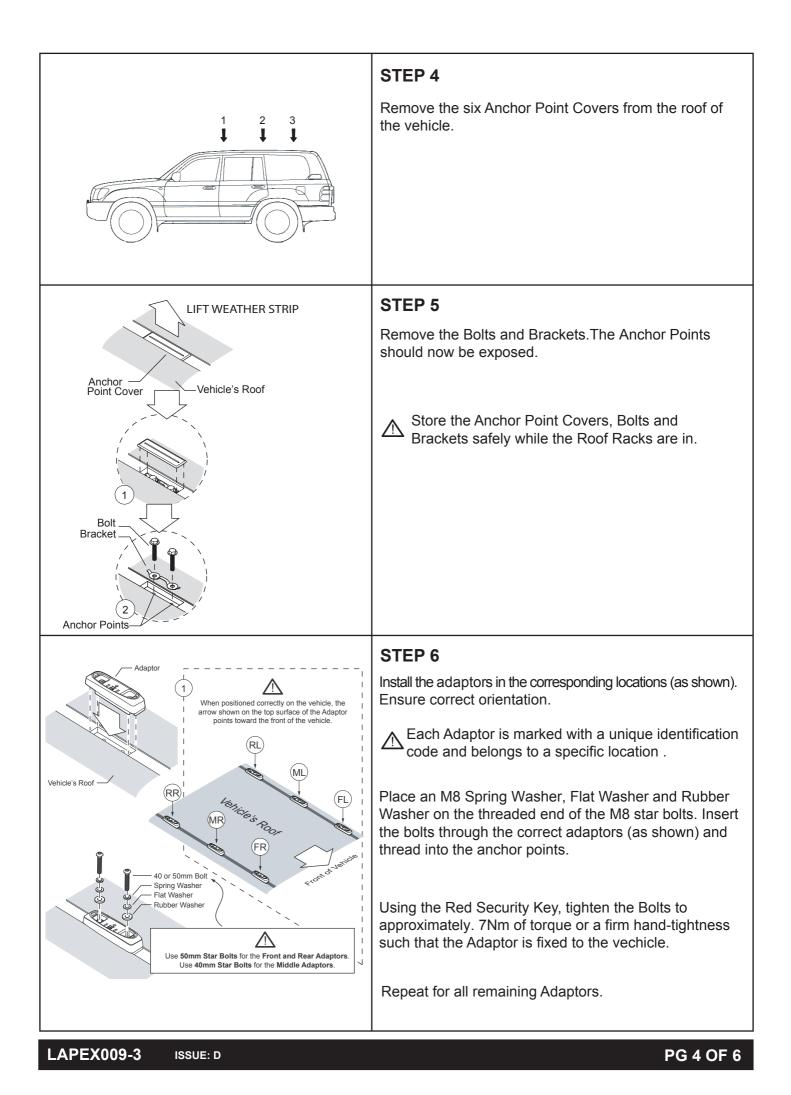


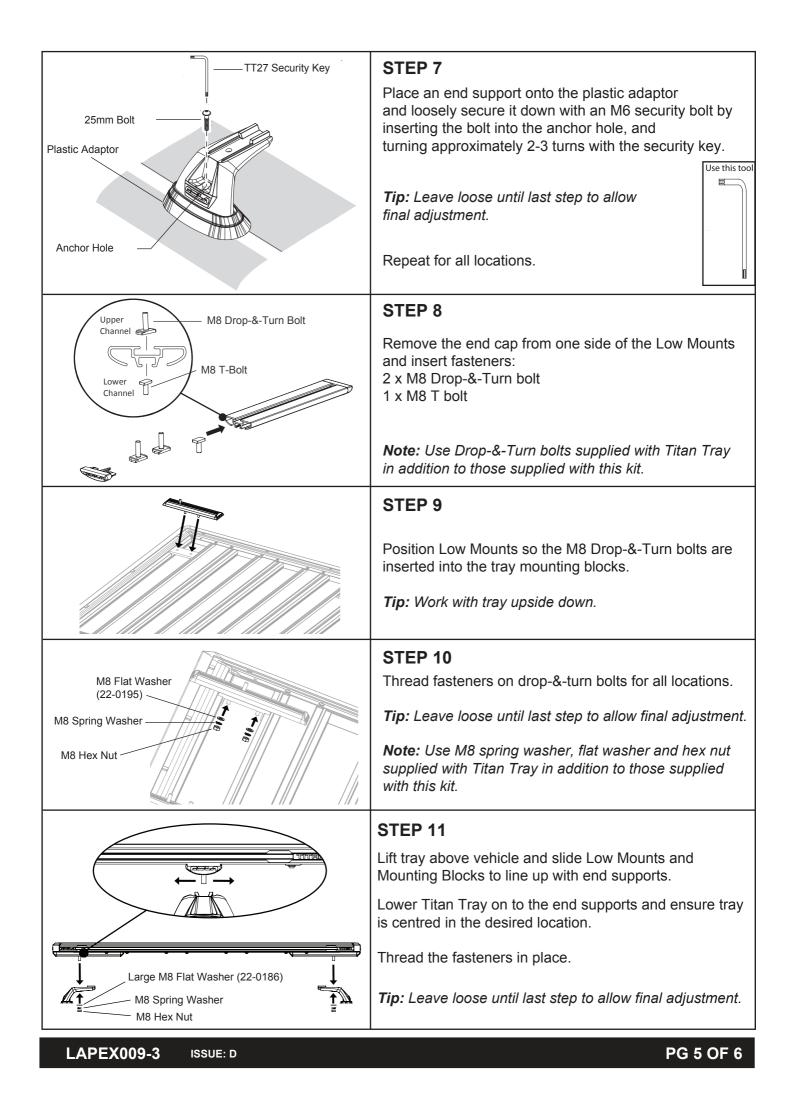


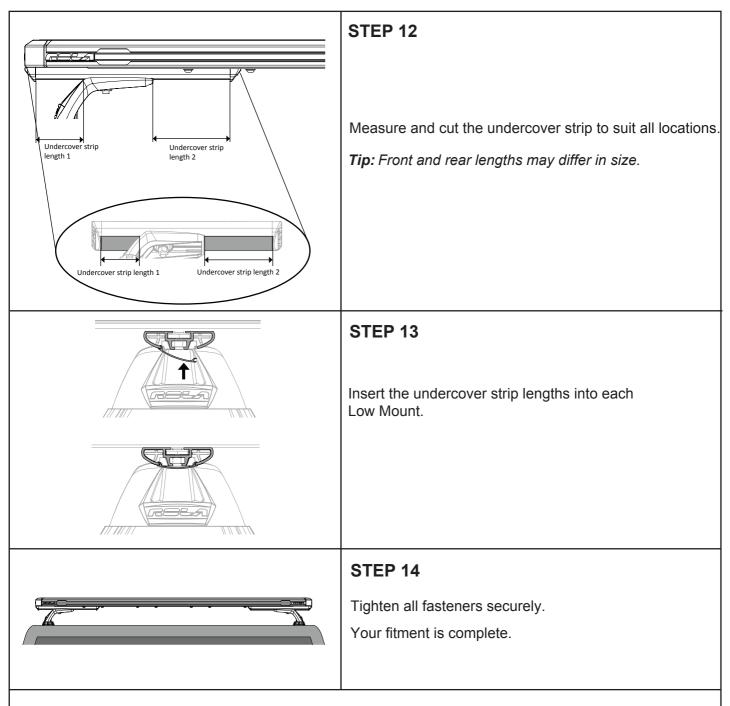


PG 2 OF 6

4. INSTALLATION STEPS	
	STEP 1 Note: Refer to Titan Tray instructions for tray assembly. Skip to Step 4 on the following page if you have already inserted the interlocking blocks. Place tray upside down. Remove fasteners on one side and remove the end plank.
	STEP 2 For TFT1212, TFT1512 & TFT1812: Insert the three interlocking blocks between the four centre planks. For TFT2014: Insert the four interlocking blocks between the five centre planks.
	STEP 3 Re-install the end plank and fasteners. Tighten fasteners securely.
LAPEX009-3 ISSUE: D	PG 3 OF 6







USAGE INSTRUCTIONS

It is essential for the proper assembly, operation and use of the Roof-rack that the instructions and safety precautions supplied are strictly observed. The Maximum permissible load for your Roof Bar is the lower of the maximum load capacity specified in you vehicle operation manual, or specified as applying to the Roof-rack. Do not exceed the maximum specified Load capacity.

Maximum Permissible Load = Weight of the Roof-rack + Weight of Accessories + Weight of Load(Cargo).

When fitting the Roof-rack and transporting a load, ensure the vehicle's functions are not impaired (eg. sunroof, aerials, windscreen wipers, mirrors). Hatch and wagon vehicles should be inspected for adequate clearance for full opening operation of the boot/tailgate.

Stop and check all screw connections, bolts and retaining straps after a short distance of travel. Repeat these checks at regular intervals.

WARNINGS

Remember that the fitting of a Roof-rack and the transport of a load increases the overall height of the carrying vehicle.

Where the roof-rack is to be used in off-road conditions, a safety weight reduction of 1.5 should be observed from the total carrying capacity (eg. 60kg becomes 40kg).

Cequent will not be liable to the purchaser or any other person for any consequential, direct or indirect loss, damage or costs incurred or suffered by the purchaser or any other person including but not limited to damage to persons or property, loss of turnover, loss of profits, loss of business or goodwill arising from or in relation to the assembly and use of the Roof-rack, or the non-observance of the fitting and care instructions.